Model 975XL2



Reduced Pressure Principle Assembly

Application

Ideal for use where Lead-Free* valves are required. Designed for installation on potable water lines to protect against both backsiphonage and backpressure of contaminated water into the potable water supply. Assembly shall provide protection where a potential health hazard exists.

Standards Compliance

- ASSE® Listed 1013
- IAPMO® Listed
- CSA® Certified B64.4
- AWWA compliant C511
- Approved by the Foundation for Cross Connection Control and Hydraulic Research at the University of Southern California
- Certified to NSF/ANSI 372* by IAPMO R&T
- NSF® Listed-Standard 61, Annex G*

*(0.25% MAX. WEIGHTED AVERAGE LEAD CONTENT)

Materials

Main valve body	Cast Bronze ASTM B 584				
Access covers	Cast Bronze ASTM B 584				
Fasteners	Stainless Steel, 300 Series				
Elastomers	Silicone (FDA Approved)				
	Buna Nitrile (FDA Approved)				
Polymers	Noryl™, NSF Listed				

Polymers Springs

Features

Sizes: 3/4", 1", 1-1/4", 1-1/2", 2" Maximum working water pressure Maximum working water temperature Hydrostatic test pressure End connections Threaded

175 PSI 180°F 350 PSI ANSI B1.20.1

Stainless Steel, 300 series

Relief Valve discharge port: 3/4" - 1" 0.63 sq. in. -1 1/4" - 2" 1.19 sq. in.

Dimensions & Weights (do not include pkg.)

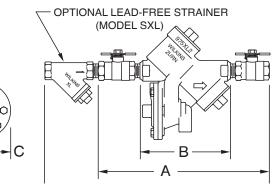


Options

(Suffixes can be combined)										
		-	with full port QT ball valves (standard)							
	MS	-	with integral relief valve monitor switch							
	S	-	with bronze "Y" type strainer							
	BMS	-	with battery operated monitor switch							
	FT	-	with integral male 45° flare SAE test fitting							
	TCU	-	with test cocks up							
	V	-	with union swivel elbows (3/4" & 1")							
	SE	-	with street elbows (3/4" & 1")							
	U	-	with union ball valves							

Accessories

- Air gap (Model AG)
- Repair kits (rubber only)
- Thermal expansion tank (Mdl. XT)
- Soft seated check valve (Model 40XL2)
- Shock arrester (Model 1250XL)
- QT-SET Quick Test Fitting Set
- Ball valve handle locks
- Test Cock Lock (Model TCL24)

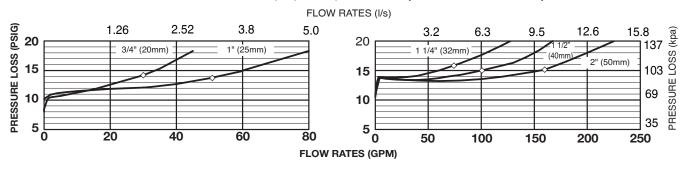


	DIMENSIONS (approximate)																
MOE SIZ		A		В		с		C	D	E		F		G			I BALL VES
in.	mm	in.	mm	in.	mm	in.	mm	in.	mm	in.	mm	in.	mm	in.	mm	lbs.	kg
3/4	20	12	305	7 3/4	197	2 1/8	54	3	76	3 1/2	89	5	127	16 1/8	410	12	5.5
1	25	13	330	7 3/4	197	2 1/8	54	3	76	3 1/2	89	5	127	17 3/8	441	14	6.4
1 1/4	32	17	432	10 15/16	278	2 3/4	70	3 1/2	89	5	127	6 3/4	171	22 9/16	573	28	12.7
1 1/2	40	17 3/8	441	10 15/16	278	2 3/4	70	3 1/2	89	5	127	6 3/4	171	24 1/16	611	28	12.7
2	50	18 1/2	470	10 15/16	278	2 3/4	70	3 1/2	89	5	127	6 3/4	171	26 1/2	673	34	15.4

Zurn Industries, LLC | Wilkins

1747 Commerce Way, Paso Robles, CA U.S.A. 93446 Ph. 855-663-9876, Fax 805-238-5766 In Canada | Zurn Industries Limited 3544 Nashua Drive, Mississauga, Ontario L4V 1L2 Ph. 905-405-8272, Fax 905-405-1292

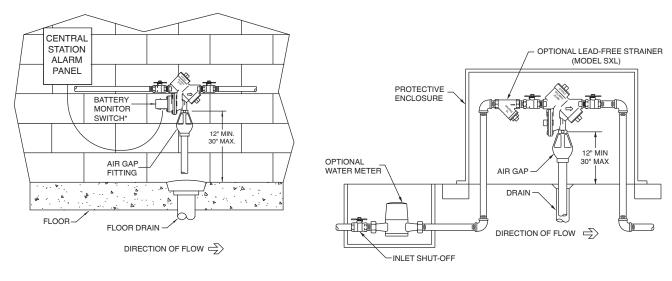
Rev. D Date: 6/14 Document No. BF-975XL2(LG) Product No. Model 975XL2(LG) MODEL 975XL2 3/4", 1", 1 1/4", 1 1/2" & 2" (STANDARD & METRIC)



Typical Installation

Local codes shall govern installation requirements. To be installed in accordance with the manufacturers' instructions and the latest edition of the Uniform Plumbing Code. Unless otherwise specified, the assembly shall be mounted at a minimum of 12" (305mm) and a maximum of 30" (762mm) above adequate drains with sufficient side clearance for testing and maintenance. The installation shall be made so that no part of the unit can be submerged.

Capacity thru Schedule 40 Pipe								
Pipe size	5 ft/sec	7.5 ft/sec	10 ft/sec	15 ft/sec				
1/8"	1	1	2	3				
1/4"	2	2	3	5				
3/8"	3	4	6	9				
1/2"	5	7	9	14				
3/4"	8	12	17	25				
1"	13	20	27	40				
1 1/4"	23	35	47	70				
1 1/2"	32	48	63	95				
2"	52	78	105	167				



(Shown w/optional BMS)

OUTDOOR INSTALLATION

Specifications

The Reduced Pressure Principle Backflow Preventer shall be certified to NSF/ANSI 372 shall be ASSE® Listed 1013, rated to 180°F, and supplied with full port ball valves. The main body and access covers shall be low lead bronze (ASTM B 584), the seat ring and all internal polymers shall be NSF® Listed Noryl[™] and the seat disc elastomers shall be silicone. The first and second checks shall be accessible for maintenance without removing the relief valve or the entire device from the line. If installed indoors, the installation shall be supplied with an air gap adapter and integral monitor switch. The Reduced Pressure Principle Backflow Preventer shall be a ZURN WILKINS Model 975XL2.